

10100 - 10340 VIKING DRIVE EDEN PRAIRIE, MN

FOUR BUILDINGS

**107,667** SQUARE FEET



owned and managed by



For more information, please contact:

#### **JOE OWEN**

Executive Vice President Office: 952 897 7888 Mobile: 952 221 5360 joe.owen@colliers.com

#### **CORBIN CHAPMAN**

Associate Vice President
Office: 952 374 5811
Mobile: 952 846 9973
corbin.chapman@colliers.com

1600 Utica Avenue S | Suite 300 | St. Louis Park, MN 55416





**PROPERTY** HIGHLIGHTS

Flying Cloud

St Louis Park

Hopkins

**15.2** MILES

UPTOWN

WEST MAKA SKA

LINDEN HILLS

50TH & FRANCE

WOLFE PARK

Edina

NORMANDALE LAKE

to Minneapolis-St. Paul

International Airport (MSP)

to downtown Minneapolis

LONGFELLOW

HIAWATHA

Minneapolis -Saint Paul

International Airport

NOKOMIS

SOUTH LOOP DISTRICT

POWDERHORN

TANGLETOWN

WINDOM

Richfield

**4.8** MILES

to Flying Cloud Airport (FCM)

**24.8** MILES

to downtown St. Paul

**Southwest Tech** is a four-building, 107,667 square foot, industrial tech complex **10.7** MILES

Eden Prairie

located on Viking Drive in the Golden Triangle area of Eden Prairie, a regional employment center in the Twin Cities west metro submarket. The buildings, constructed in 1985, offer attractive glass lines with decorative brick exteriors as well as drive-ins and dock door loading.

With immediate access to Interstate 494 and Highways 169 and 212, the location provides high visibility, a plethora of local amenities and connects its tenants with surrounding companies including multiple

corporate headquarters.



64,481

population

\$115,227

median household income

\$374,700

median property value

AAA

bond rating

HAMLINE

MACALESTER - GROVELAND

HIGHLAND PARK

Mendota

UNION PARK

10100 - 10340 VIKING DRIVE • EDEN PRAIRIE, MN





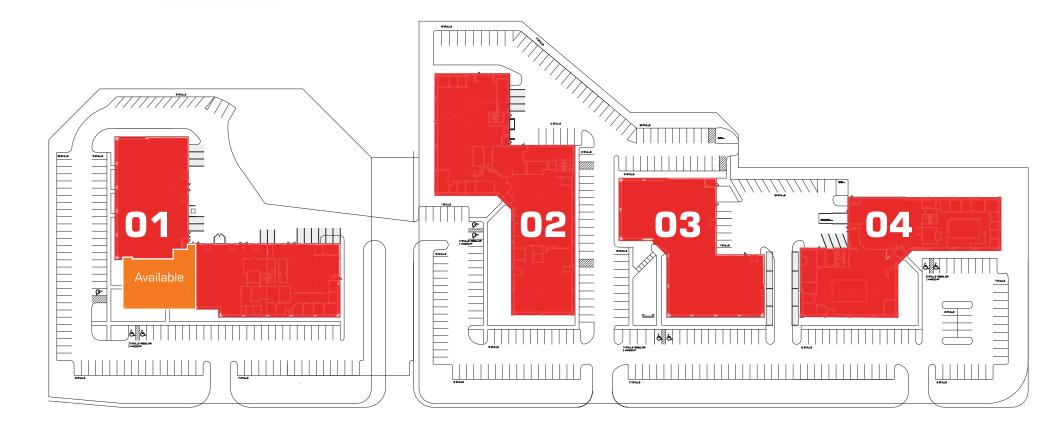
- Attractive glass lines with decorative brick exterior
- 12' clear height
- 3.9/1,000 parking ratio
- Flexible floor plans
- Nearby walking trails around Lake Smetana



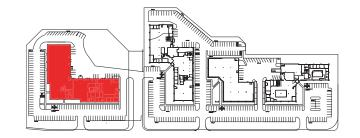


### SITE PLAN

- 01 10340 VIKING DRIVE | 35,673 SF
- 02 10260 VIKING DRIVE | 29,972 SF
- 03 10180 VIKING DRIVE | 19,625 SF
- **04** 10100 VIKING DRIVE | 22,397 SF

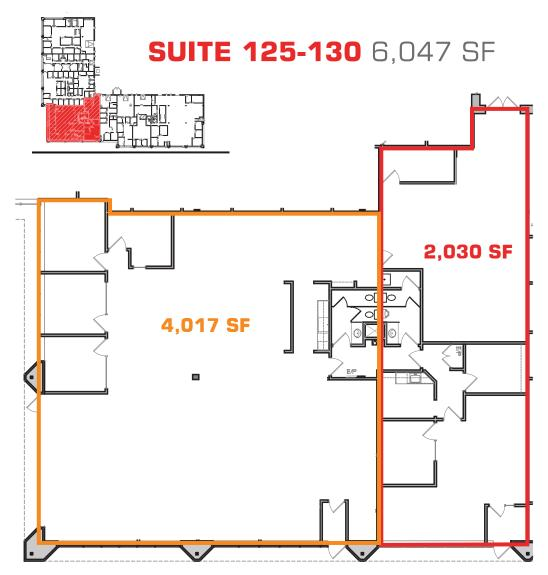






## AVAILABLE SPACE

BUILDING SIZE (SF)	35,673 SF
AVAILABLE SF	Option 1: 2,030 SF  1,101 SF Office   929 SF Whse Drive-in (currently double doors)
	Option 2: 4,017 SF (100% Office endcap)
	Option 3: 6,047 SF     Office/Warehouse     Endcap     Drive-in (currently double doors)
LEASE RATES	Negotiable
CAM/TAX (2024)	\$7.86 PSF
PARKING RATIO	3.9 / 1,000
YEAR BUILT	1985
CLEAR HEIGHT	12'
HVAC	Gas-fired package rooftop units





BUILDING PHOTOS



# **01** 10340 VIKING DRIVE







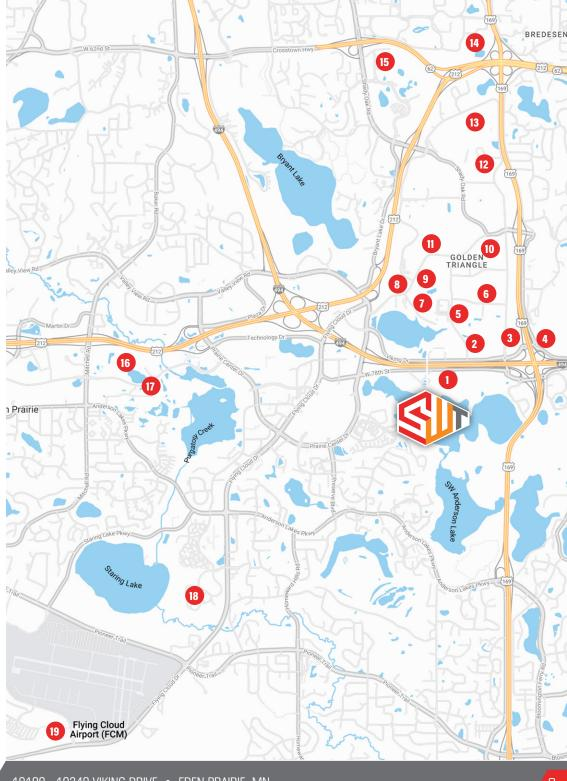
## CORPORATE NEIGHBORS

Thousands of businesses and corporations, large and small, are proud to have roots in Eden Prairie. Several well-known businesses are headquartered in Eden Prairie, such as C.H. Robinson, one of the world's largest third-party logistic providers, delivering innovative supply chain solutions to customers across the world; Optum, an international health services and innovation company; and Starkey, a world leader in the design, development and distribution of comprehensive hearing solutions.

Because many of Minnesota's major trafficways converge in the heart of Eden Prairie, access to the City is convenient from nearly every direction, creating an optimal trade area that is also ideal for commuting employees.

- 1 Tennant Company\*
- 2 Surmodics, Inc.
- Olympic Place: Cotiviti, R3 Continuum, UpNet Technologies, TTI Inc
- 4 T-Mobile Business Office
- 5 AbiliTech Medical, Inc.
- 6 Stratasys
- 7 Viking Forest Products LLC
- 8 Dell Technologies
- 9 Carlson Print Group

- 10 Phillips & Temro Industries
- **11** 3M Eden Prairie
- 12 Starkey Hearing Technologies\*
- 13 Miromatrix Medical, Inc.
- **14** Optum Technology Building 2
- 15 United Healthcare
- **16** MTS Systems
- 17 Optum Technology\*
- 18 Hennepin Technical College
- 19 C.H. Robinson\*



<sup>\*</sup> Designates company headquarters